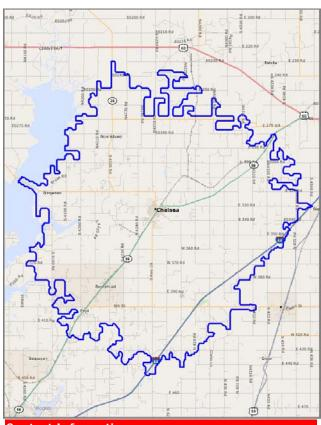


Chelsea Market Summary



Trade Area



Contact Information

Debi Ward Rogers County Development (918) 343-8959 debward@rcdoklahoma.com

Population - Demos 1st Qtr 2015	
City Limit Population	1,968
City Daytime Population	2,307
Trade Area Population	10,104
Population Change 2010-14 City Limits	-3.15%
Population Change 2010-14 Trade Area	-0.30%

Households - Trade Area	
Households	3,846
Average Household Income	\$54,814
Median Housing Value	\$95,781
	71.17%
No. Hholds with Income > \$100k	484
No. Hholds with Income > \$250k	29

Age Groups	
Age 0 - 13 Years	1,719
Age 18 - 44 Years	3,254
Age 50 Years Plus	3,853

Education Levels - Trade Area	
High School	2,558
Bachelors Degree	580
Post Bachelors Degree	302

Business & Employees - Trade Area	
Workplace Employees	1,070
Workplace Establishments	84
Average Salary	\$41,746

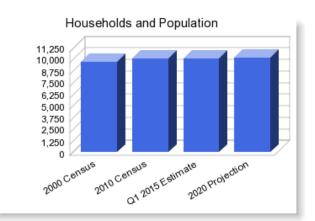
Workforce Availability - Trade Area	
In Labor Force	4,791
Unemployment Rate	6.15%

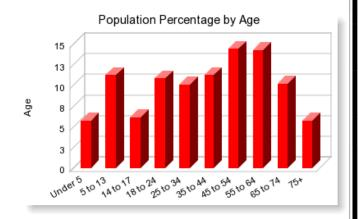
Distance to Major Metro Areas	
Oklahoma City	157 miles
Tulsa	53 miles
Dallas, TX	297 miles

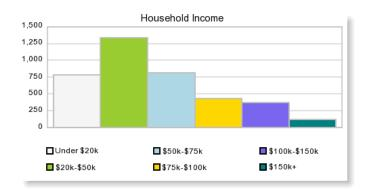


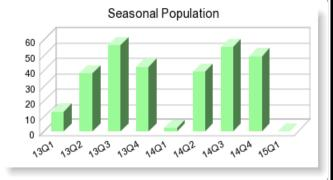


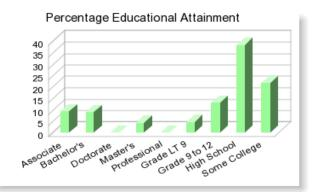


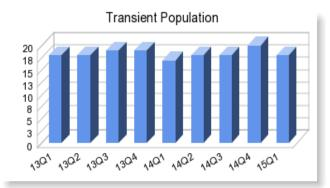












For additional information about TruVue LLC contact Ray at rmurphy@truvuellc.com or telephone number (918) 605-0919