

Foyil Market Summary



City Limit Population 344 City Daytime Population 204 Trade Area Population 39,391 Population Change 2010-14 City Limits 0.07% Population Change 2010-14 Trade Area 2.11%

Population - Demos 1st Qtr 2015

Trade Area

**************************************	28 00CFM E03	140 Rd	E 220 Rd 9 9 9 9 9 9 9 9 9 9 9 9 9 9 9 9 9 9
Road 27 E0280 600 E0275	as *New Alluwe	E 250 Rd E0260 B E0270 Rd E	4 5 4 3 5 6 6 6 6 6 6 6 6 6 6 6 6 6 6 6 6 6 6
£315/a	~	Chelsea C	Big Cab
(m)	\$ 360 Rd		
150 m	OQ289 Rd 600 St	Highway 29/N	E 300 M asy 28%
M. 20	E 450 Ra		E 440 Rd
Along Rd Claren	Ne 1 400 N	W 480 52 W 48ghase 20 W 510th 29th 5t	ME lat St & OK-10 W E 2005 W E 2005 W E 2005 W E 2005
E Highmay 266 38	E 530 Ad	\$ 440th 440th 450th	
	20 00 00 00 00 00 00 00 00 00 00 00 00 0	W 570th In 12	E SOOTH Y

Households - Trade Area	
Households	14,889
Average Household Income	\$58,588
Median Housing Value	\$114,442
Owner Occupied	65.14%
No. Hholds with Income > \$100k	2,163
No. Hholds with Income > \$250k	109

Age Groups Age 0 - 13 Years 7,049 Age 18 - 44 Years 13,723 13,983 Age 50 Years Plus

Education Levels - Trade Area	
High School	8,704
Bachelors Degree	3,494
Post Bachelors Degree	1,360

Business & Employees - Trade Area	
Workplace Employees	14,992
Workplace Establishments	928
Average Salary	\$42,318

Workforce Availability - Trade Area	
In Labor Force	19,146
Unemployment Rate	4.96%

Contact Information

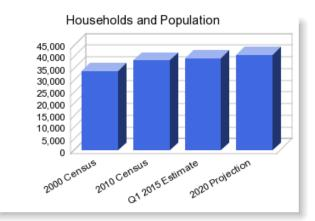
Debi Ward **Rogers County Development** (918) 343-8959 debward@rcdoklahoma.com

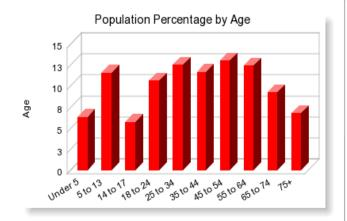
Distance	to Major Metro Areas

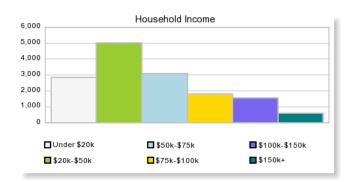
Oklahoma City	144 miles
Tulsa	39 miles
Dallas, TX	296 miles

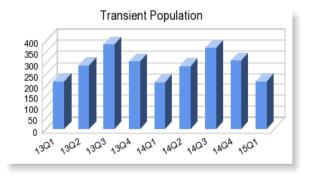


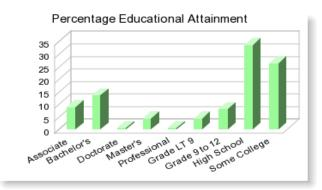


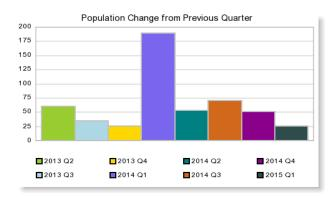












For additional information about TruVue LLC contact Ray at rmurphy@truvuellc.com or telephone number (918) 605-0919